

Casement | Project-Out | Fixed







Rating
Casement: Up to CW90
Project-Out: Up to CW90
Fixed: Up to AW100



	Design Pressons Casement: Project-Out: Fixed:	Up to 90		U-Value# Casement: Project-Out: Fixed:		46
ķ	Air Infiltration Casement: Project-Out: Fixed:	<.30		SHGC* Casement: Project-Out: Fixed:		26
•	Water Resista Casement: Project-Out: Fixed:	Up to 15	* (CR Casement: Project-Out: Fixed:	Up to ! Up to ! Up to !	57
)))	OITC Casement: Project-Out: Fixed:))) 	STC Casement: Project-Out: Fixed:		
*-Ranges based on multiple Low-E/Argon I.G. combinations						

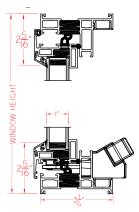
FEATURES:

- Historically-correct bevel frame
- ► Casement and Project-out operating models
- Matching Fixed model
- ► Architectural grade aluminum frame
- Thermally-broken frame and sash with pourand-debridge technology
- ► 2 5/16" narrow sitelines on operable units. 1 1/2" on fixed.
- With or without Integral Nailing Fin
- ▶ 1" insulating glass
- Exterior glazed
- ► Integral anchor leg
- Standard High-Performance 2604 Powder Paint Finish (an FGIA Specification). Optional upgrade to 2605 Finish (an FGIA Specification)
- ► 30+ "Quick-Pick" colors, with unlimited custom colors available.
- ► Impact rated versions (H470 Series): Project-Out model w/cam handle and Fixed model

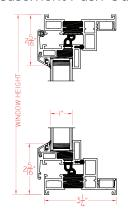


H450 HISTORICAL ALUMINUM SERIES


Casement Roto



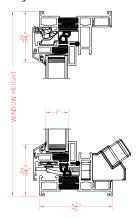
Casement Push-Out




Fixed



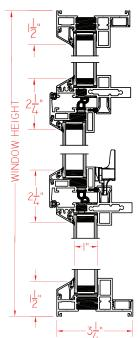
Project-Out Roto



Project-Out Push-Out



Floating Operator







QuakerCommercialWindows.com 1-800-347-0438 Commercial@quakerwindows.com